IDAHO STATE LEGISLATURE



CHILD SEXUAL ABUSE STATISTICS 31st Annual Report I.C. § 67-1405 JULY 1, 2018 – JUNE 30, 2019

Joint Submission by
The Office of the Governor
Brad Little
and
The Office of the Attorney General
Lawrence G. Wasden
January 2020



BRAD LITTLE

Governor STATE OF IDAHO

LAWRENCE G. WASDEN

Attorney General STATE OF IDAHO

To: The Idaho Legislature and the Citizens of Idaho

Re: The Prosecution of Child Sexual Abuse

With this letter, we submit the annual report for Fiscal Year 2019 on the prosecution of child sexual abuse in Idaho.

During FY2019, the total number of reported incidents of child sexual abuse in Idaho increased by 22 percent, with an additional 121 incidents reported compared to FY2018. This is the highest number of incidents reported since FY2007. Additionally, the total number of child sexual abuse cases filed in Idaho in FY2019 was 696, an increase of 103 cases compared to FY2018. That was the highest number of cases filed since this report was first completed in FY1990.

We do not know whether these high numbers can be attributed to Idaho's growing population, whether societal factors are somehow contributing to more sexual abuse of children, or whether there are other factors of which we are not aware.

We must continue to dedicate ourselves and our resources to combating this problem. Our efforts must start in the home, but they must also include the extended family, churches, schools, community associations and law enforcement. As to the latter, we must work together to provide tools necessary for our law enforcement officers and prosecutors who are on the front lines of the battle against child sexual abuse. Idaho's children deserve no less.

Sincerely,

BRAD LITTLE Governor

State of Idaho

LAWRENCE G. WASDEN

Attorney General State of Idaho

ACKNOWLEDGEMENTS

THIS THIRTY-FIRST ANNUAL REPORT WAS PREPARED IN ACCORDANCE WITH I.C. § 67-1405. WITH THE ASSISTANCE OF THE COUNTY PROSECUTING ATTORNEYS THROUGHOUT THE STATE, THE SUPREME COURT'S STAFF, THE DEPARTMENT OF HEALTH AND WELFARE, AND THE COMMISSION OF PARDONS AND PAROLE, THE OFFICE OF THE ATTORNEY GENERAL HAS COMPILED CHILD SEXUAL ABUSE STATEWIDE CASE DATA FOR FISCAL YEAR 2019 AS REFLECTED IN THIS REPORT.

REPORT TO THE IDAHO LEGISLATURE FY19 CHILD SEXUAL ABUSE STATISTICS

TABLE OF CONTENTS

		Page
REPORT SUM	MARY	1
HISTORICAL (Overv	IEW OF ANNUAL REPORT
DATA COLLE	CTION	Process3
FY19 CHILD	SEXUA	AL ABUSE REPORT4
1.	REP	ORTED INCIDENTS – I.C. § 67-1405(1)
11.	Casi	ES FILED – I.C. § 67-1405(2)
	A.	ADULT OFFENDERS
	B.	JUVENILE OFFENDERS
III.	DISP	OSITION INFORMATION – I.C. § 67-1405(3)
	A.	ADULT OFFENDERS
	B.	JUVENILE OFFENDERS
IV.	Disc	HARGED OFFENDERS – I.C. § 67-1405(4)
V.	STAT	TEWIDE CASE COMPARISON

REPORT TO THE IDAHO LEGISLATURE I.C. § 67-1405 FY19 CHILD SEXUAL ABUSE STATISTICS

REPORT SUMMARY

I.C. § 67-1405(1)

Reported Incidents:

IN FY18-FY19, 660 INCIDENTS OF CHILD SEXUAL ABUSE WERE REPORTED TO THE DEPARTMENT OF HEALTH AND WELFARE, DIVISION OF FAMILY AND COMMUNITY SERVICES. I.C. § 67-1405(1). THIS REPRESENTS AN INCREASE OF 121 MORE INCIDENTS REPORTED SINCE FY18.

I.C. § 67-1405(2) Cases Filed: A TOTAL OF 696 CHILD SEXUAL ABUSE CASES WERE FILED (497 ADULT CASES, 199 JUVENILE PETITIONS) IN IDAHO DISTRICT AND JUVENILE COURTS IN FY19. THIS REPRESENTS AN INCREASE OF 103 MORE CASES FILED SINCE FY18.

I.C. § 67-1405(3) Disposition: CONVICTIONS WERE REPORTED IN CHILD SEXUAL ABUSE CASES THAT INCLUDED: 91 ADULT OFFENDERS RECEIVING PRISON, AND 12 JUVENILE OFFENDERS COMMITTED TO THE CUSTODY OF IDJC; THERE WERE 51 ADULTS AND 94 JUVENILES PLACED ON PROBATION; AND 35 ADULTS WERE GIVEN RETAINED JURISDICTION. THERE WERE 245 ADULT AND 77 JUVENILE CASES PENDING AT THE END OF FY18.

I.C. § 67-1405(4) Discharged Offenders: THE COMMISSION OF PARDONS AND PAROLE GRANTED PAROLE TO 13 INMATES AND DISCHARGED AN ADDITIONAL 246 INMATES WHO HAD SERVED THEIR ENTIRE SENTENCES DURING THE 2018-2019 FISCAL YEAR FOR COMMITTING CHILD SEXUAL ABUSE CRIMES.

HISTORICAL OVERVIEW OF ANNUAL REPORT

WITH THE PASSAGE OF HOUSE BILL 362 IN 1989 (ADDING SECTION 67-1405 TO THE IDAHO CODE), THE DUTIES OF THE ATTORNEY GENERAL WERE EXPANDED TO INCLUDE PREPARATION OF AN ANNUAL STATISTICAL REPORT REGARDING CHILD SEXUAL ABUSE IN IDAHO. THE ANNUAL REPORTS PRESENTED TO THE IDAHO LEGISLATURE SINCE 1990 ARE AVAILABLE AT HTTPS://www.ag.idaho.gov/office-resources/sexual-child-abuse-reports/.

THE COLLECTION OF DATA AND PREPARATION OF THIS REPORT FOR FY19 IS THE RESULT OF THE ATTORNEY GENERAL'S STAFF EFFORTS TO PREPARE A REPORT THAT COMPLIES WITH THE STATUTORY DIRECTIVES OF I.C. § 67-1405. THIS REPORT IS JOINTLY SUBMITTED BY GOVERNOR BRAD LITTLE AND ATTORNEY GENERAL LAWRENCE WASDEN.

DATA COLLECTION PROCESS

THIS REPORT INCLUDES DATA ON "INCIDENTS" OF CHILD SEXUAL ABUSE REPORTED TO THE DEPARTMENT OF HEALTH AND WELFARE IN FY19 (JULY 1, 2018 TO JUNE 30, 2019), THE ADULT AND JUVENILE CHILD SEXUAL ABUSE CASES FILED BY COUNTY PROSECUTORS IN FY19, THE DISPOSITIONS OF THE CHILD SEXUAL ABUSE CASES DURING THAT PERIOD, AND INFORMATION CONCERNING THE DISCHARGE OF INMATES WHO WERE CONVICTED OF CHILD SEXUAL ABUSE CRIMES. THE PROCESS OF GATHERING INFORMATION INCLUDED IN THIS REPORT WAS INITIATED AT THE CLOSE OF THE FISCAL YEAR IN JULY 2018.

In Keeping with the Intent of I.C. § 67-1405, the Office of the Attorney General collected data through systems and processes presently utilized by the contributing governmental entities. For example, information concerning the reporting of child sexual abuse incidents was gathered from "Facts, Figures, Trends, 2018-2019: A report prepared by the Idaho Department of Health and Welfare." FY19 case and disposition information was initially obtained through the Supreme Court's statewide case management database and then presented to each county prosecutor's office for review and verification. Discharge and parole release data was collected from existing Commission of Pardons and Parole data for Fiscal Year 2019.

IN THIS REPORT, THE OFFICE OF THE ATTORNEY GENERAL HAS ENDEAVORED TO COLLECT AND INCLUDE CHILD SEXUAL ABUSE DATA PERTAINING TO: (1) INCIDENTS; (2) CASES; (3) DISPOSITIONS; AND (4) DISCHARGED INMATES AS REQUIRED BY I.C. § 67-1405. THIS REPORT INCLUDES CASES INVOLVING THE FOLLOWING STATUTORY SEXUAL OFFENSES INVOLVING CHILDREN:

INJURY TO CHILDREN (I.C. § 18-1501);

SEXUAL ABUSE OF A CHILD UNDER THE AGE OF SIXTEEN YEARS (I.C. § 18-1506);

RITUALIZED ABUSE OF A CHILD (I.C. § 18-1506A);

SEXUAL EXPLOITATION OF A CHILD (I.C. § 18-1507);

POSSESSION OF SEXUALLY EXPLOITATIVE MATERIALS (I.C. § 18-1507A);

LEWD CONDUCT WITH A MINOR CHILD UNDER SIXTEEN (I.C. § 18-1508);

SEXUAL BATTERY OF A MINOR CHILD SIXTEEN OR SEVENTEEN YEARS OF AGE (I.C. § 18-1508A);

ENTICING OF CHILDREN (I.C. § 18-1509); AND

ENTICING OF CHILDREN OVER THE INTERNET (I.C. § 18-1509A).

CONSISTENT WITH THE STATUTORY MANDATE, THIS REPORT INCLUDES ONLY INFORMATION AVAILABLE THROUGH EXISTING SYSTEMS AND RESOURCES RELATING TO REPORTED INCIDENTS, CASES FILED, DISPOSITIONS, AND OFFENDERS DISCHARGED IN CHILD SEXUAL ABUSE CASES INVOLVING THE ABOVE STATUTORY SECTIONS.

l. REPORTED INCIDENTS

I.C. § 67-1405(1)

IDAHO CODE § 67-1405(1) PROVIDES:

THE DEPARTMENT OF HEALTH AND WELFARE, EACH CITY POLICE DEPARTMENT, EACH COUNTY SHERIFF AND THE IDAHO STATE POLICE SHALL SUBMIT TO THE OFFICE OF THE ATTORNEY GENERAL A REPORT OF EACH CHILD SEXUAL ABUSE INCIDENT REPORTED TO EACH AGENCY OF STATE OR LOCAL GOVERNMENT. THE REPORT SHALL CONTAIN SUCH INFORMATION AS SPECIFIED BY THE ATTORNEY GENERAL. IT SHALL BE THE DUTY OF THE ATTORNEY GENERAL TO THE GREATEST EXTENT POSSIBLE TO USE AND DEVELOP THE INFORMATION REQUIRED IN THIS SECTION ON FORMS CURRENTLY IN USE BY EACH GOVERNMENTAL ENTITY, THUS AVOIDING UNNECESSARY PAPERWORK.

IN THIS REPORT, THE OFFICE OF THE ATTORNEY GENERAL HAS INCLUDED THE CHILD SEXUAL ABUSE INCIDENT DATA REPORTED BY THE DEPARTMENT OF HEALTH AND WELFARE¹ FOR FY07-FY19, WHICH IS SUMMARIZED AS FOLLOWS:

FISCAL YEAR	INCIDENTS
FY19	660
FY18	539
FY17	545
FY16	431
FY15	518
FY14	611
FY13	443
FY12	427
FY11	343
FY10	385
FY09	385
FY08	415
FY07	452

THE STATISTICS MAINTAINED BY THE DEPARTMENT OF HEALTH AND WELFARE INCLUDE THOSE REPORTS OF CHILD SEXUAL ABUSE WHICH REQUIRED THE DEPARTMENT'S INVOLVEMENT. THESE STATISTICS DO NOT INCLUDE INCIDENTS OF CHILD SEXUAL ABUSE WHICH MAY HAVE BEEN REPORTED TO LAW ENFORCEMENT BUT DID NOT INVOLVE THE SERVICES OF THE DEPARTMENT OF HEALTH AND WELFARE.²

¹ See "Facts, Figures, Trends, 2018-2019: A report prepared by the Idaho Department of Health and Welfare."

² The Attorney General recognizes that some "incidents" of child sexual abuse may be reported to local law enforcement entities but not reported to or investigated by the Department of Health and Welfare; however, there are no systems presently in place to identify such reports or to account for duplicate reporting of the same incident. Therefore, incident information included in this report is limited to those incidents of child sexual abuse reported to and investigated by the Department of Health and Welfare.

II. CASES FILED I.C. § 67-1405(2)

IDAHO CODE § 67-1405(2) PROVIDES:

IT SHALL BE THE DUTY OF EACH COUNTY PROSECUTING ATTORNEY TO SUBMIT TO THE OFFICE OF THE ATTORNEY GENERAL A REPORT OF EACH CHILD SEXUAL ABUSE CASE HANDLED BY THE PROSECUTING ATTORNEY. THE REPORT REQUIRED PURSUANT TO THIS SECTION SHALL BE DESIGNED BY THE ATTORNEY GENERAL TO MINIMIZE THE PAPERWORK IMPACT ON EACH COUNTY PROSECUTOR.

A. SUMMARY OF ADULT CASES FILED

(JULY 1, 2018 - JUNE 30, 2019)

ADULT OFFENDERS: CASES AND CHARGES FILED

Information on the adult cases filed in FY19 is included in **Charts A1 and A2.** A total of 497 adult cases were filed in district court during the twelve-month period from July 1, 2018 - June 30, 2019.

CHART A1 SHOWS THE BREAKDOWN, BY IDAHO CODE SECTION, OF THE MOST FREQUENT CHARGES FILED AGAINST ADULT OFFENDERS FROM AMONG THE 497 CHILD SEXUAL ABUSE CASES FILED.

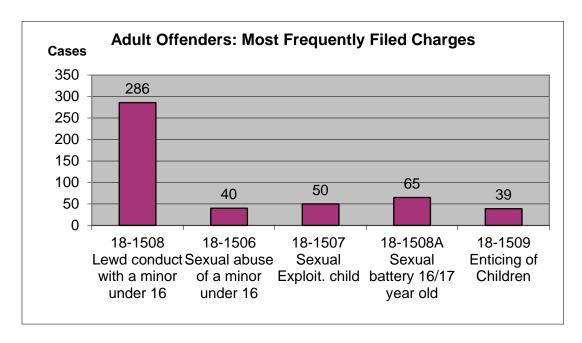


CHART A1: MOST FREQUENTLY FILED CHARGES

Lewd conduct with a minor child under sixteen (I.C. \S 18-1508) continues to be the charge most frequently filed, representing 58% of the charges filed in the 497 adult cases.

CHART A2 REFLECTS THE NUMBER OF CHILD SEXUAL ABUSE CASES FILED AGAINST ADULT OFFENDERS IN EACH OF THE STATE'S SEVEN JUDICIAL DISTRICTS DURING FY19.

Adult Offenders: Cases Filed by Judicial District Cases 140 126 114 120 100 80 69 70 60 60 32 40 26 20 0 First Third Fifth Second Fourth Sixth Seventh

CHART A2: CASES FILED BY JUDICIAL DISTRICT

THE THIRD AND FOURTH JUDICIAL DISTRICTS OF IDAHO REPORTED FILING THE HIGHEST NUMBER OF CASES, REPRESENTING 48% OF THE TOTAL CHILD SEXUAL ABUSE ADULT OFFENDER CASES FILED IN FY19.

B. SUMMARY OF JUVENILE PETITIONS FILED

(JULY 1, 2018 - JUNE 30, 2019)

A SUMMARY OF THE JUVENILE PETITIONS INVOLVING CHILD SEXUAL ABUSE FOLLOWS IN **CHART J1**. A TOTAL OF 199 JUVENILE PETITIONS INVOLVING CHILD SEXUAL ABUSE WERE FILED DURING THE TWELVE-MONTH PERIOD FROM JULY 1, 2018 - JUNE 30, 2019.

JUVENILE OFFENDERS: PETITIONS FILED

ALL BUT 30 OF THE 199 JUVENILE PETITIONS REPORTED IN FY19 CHARGED LEWD CONDUCT WITH A MINOR CHILD UNDER SIXTEEN (I.C. §18-1508). THUS, LEWD CONDUCT WITH A MINOR CHILD UNDER SIXTEEN (I.C. §18-1508) IS CLEARLY THE PREDOMINANT CHARGE IN CHILD SEXUAL ABUSE CASES WHERE THE OFFENDER IS A JUVENILE.

CHART J1 SHOWS JUVENILE PETITION DATA IN SEXUAL ABUSE CASES BY JUDICIAL DISTRICT ACROSS THE STATE OF IDAHO IN FY19.

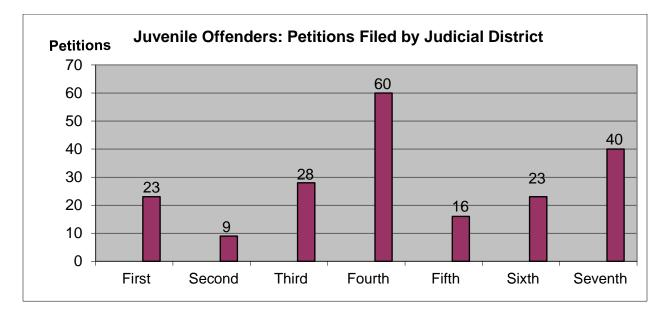


CHART J1: PETITIONS FILED BY JUDICIAL DISTRICT

THE FOURTH JUDICIAL DISTRICT OF IDAHO REPORTED HANDLING THE HIGHEST NUMBER OF PETITIONS, FOLLOWED BY THE SEVENTH JUDICIAL DISTRICT.

III. DISPOSITION INFORMATION

I.C. § 67-1405(3)

IDAHO CODE § 67-1405(3) PROVIDES:

THE ADMINISTRATIVE OFFICE OF THE COURTS SHALL SUBMIT TO THE OFFICE OF THE ATTORNEY GENERAL A REPORT SHOWING THE DISPOSITION OF EACH CHILD SEXUAL ABUSE CASE HANDLED BY EACH OF THE DISTRICT COURTS THROUGHOUT THE STATE. THIS REPORTING REQUIREMENT MAY BE SATISFIED BY SUBMISSION OF A COPY OF A JUDGMENT MADE AND ENTERED IN EACH CASE.

A. SUMMARY OF DISPOSITIONS FOR ADULT CASES FILED IN FY19

ADULT OFFENDERS: DISPOSITION INFORMATION

CHART A3 SHOWS THAT IN FY19, CONVICTIONS WERE OBTAINED IN 177 CHILD SEXUAL ABUSE CASES WHERE THE OFFENDER WAS AN ADULT; DISMISSALS WERE ENTERED IN 71 CASES AND 245 CASES REMAIN PENDING.

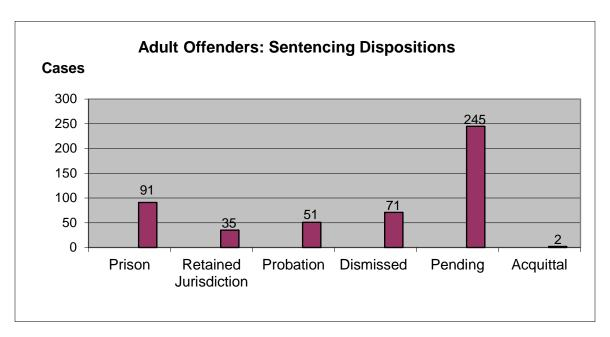


CHART A3: SENTENCING DISPOSITIONS

CHART A3 ALSO SHOWS THAT OF THOSE CONVICTED IN FY19, 91 ADULTS (51%) WERE SENTENCED TO PRISON; 35 ADULTS (20%) WERE GIVEN RETAINED JURISDICTION; AND 51 ADULTS (29%) WERE PLACED ON PROBATION.

B. SUMMARY OF DISPOSITION INFORMATION FOR JUVENILE OFFENDERS

JUVENILE OFFENDERS: DISPOSITION INFORMATION

CHART J2 SHOWS THAT OF THE 108 JUVENILES DISPOSITIONED IN FY19 IN CHILD SEXUAL ABUSE CASES, PROBATION WAS GRANTED IN 94 CASES (87%), AND 12 JUVENILES (11%) WERE COMMITTED TO THE CUSTODY OF THE IDAHO DEPARTMENT OF JUVENILE CORRECTIONS.

Juvenile Offenders: Disposition Information Petitions Commitment Probation Dismissed Pending Acquittal

CHART J2: DISPOSITION INFORMATION

IV. DISCHARGED OFFENDERS

I.C. § 67-1405(4)

IDAHO CODE § 67-1405(4) PROVIDES:

THE COMMISSION ON PARDONS AND PAROLE SHALL SUBMIT TO THE OFFICE OF THE ATTORNEY GENERAL A REPORT SHOWING THE RELEASE OR DISCHARGE OF ANY INDIVIDUAL CONVICTED OF A CRIME INVOLVING CHILD SEXUAL ABUSE. SUCH REPORT SHALL BE DESIGNED TO MINIMIZE THE PAPERWORK IMPACT UPON THE COMMISSION.

THE COMMISSION OF PARDONS AND PAROLE REPORTED THAT DURING THE 2019 FISCAL YEAR, IT GRANTED PAROLE TO 13 INMATES AND DISCHARGED AN ADDITIONAL 211 INMATES WHO HAD COMPLETED THEIR SENTENCES. THESE INMATES WERE OFFENDERS SERVING SENTENCES FOR COMMITTING CHILD SEXUAL ABUSE CRIMES. (SEE TABLE 4 FOR MORE INFORMATION).

V. STATEWIDE CASE COMPARISON

THE TOTAL NUMBER OF CHILD SEXUAL ABUSE CASES FILED IN FY19 WAS 696 (497 ADULT CASES AND 199 JUVENILE PETITIONS). FOR THE PAST ELEVEN FISCAL YEARS, THE TOTAL NUMBER OF CHILD SEXUAL ABUSE CASES FILED EACH YEAR WAS AS FOLLOWS:

TEN-YEAR SUMMARY OF CHILD SEXUAL ABUSE CASES FILED

FISCAL	TOTAL
YEAR	CASES
2019	696
2018	590
2017	474
2016	459
2015	502
2014	489
2013	419
2012	495
2011	502
2010	514
2009	669

THE TOTAL NUMBER OF CHILD SEXUAL ABUSE CASES FILED FOR EACH COUNTY IN IDAHO BY TYPE OF OFFENDER (ADULT OR JUVENILE) FOLLOWS IN **TABLE 1**.

TABLE 1: FY19 CASE FILINGS BY COUNTY

County	POPULATION ESTIMATES	FISCAL YEAR 2019					
G GGW1	JULY 1, 2018	ADULT	JUVENILE	TOTAL			
Ada	456,849	101	54	155			
Adams	4,147	4	5	9			
Bannock	85,269	19	14	33			
Bear Lake	6,028	2	4	6			
Benewah	9,184	3	0	3			
Bingham	45,927	9	6	15			
Blaine	22,024	3	0	3			
Boise	7,290	9	0	9			
Bonner	43,560	15	6	21			
Bonneville	114,595	30	18	48			
Boundary	11,922	3	0	3			
Butte	2,602	0	1	1			
Camas	1,102	0	0	0			
Canyon	216,699	94	17	111			
Caribou	7,034	3	3	6			
Cassia	23,664	9	1	10			
Clark	873	1	1	2			
Clearwater	8,546	2	0	2			
Custer	4,172	0	0	0			
Elmore	26,823	15	6	21			
Franklin	13,564	8	1	9			
Fremont	13,094	3	6	9			
Gem	17,379	6	1	7			
Gooding	15,124	4	0	4			
Idaho	16,369	1	0	1			
Jefferson	28,446	4	3	7			
Jerome	23,627	13	1	14			
Kootenai	157,637	44	16	60			
Latah	39,333	3	5	8			
Lemhi	7,875	4	2	6			
Lewis	3,887	0	0	0			
Lincoln	5,318	1	0	1			
Madison	39,141	6	3	9			
Minidoka	20,729	6	5	11			
Nez Perce	40,385	20	4	24			
Oneida	4,427	0	1	1			
Owyhee	11,628	4	0	4			
Payette	23,215	4	5	9			
Power	7,600	0	0	0			
Shoshone	12,542	4	1	5			
Teton	11,381	3	0	3			
Twin Falls	85,124	34	9	43			
Valley	10,687	1	0	1			
Washington	10,121	2	0	2			
Totals	1,716,943	497	199	696			

FY19 CASES FOR CHILD SEXUAL ABUSE PROSECUTIONS IN THE TEN MOST POPULATED COUNTIES ARE SET FORTH IN **TABLE 2**.

TABLE 2

FY19 Cases in Ten Most Populated Counties

COUNTY	POPULATION	PULATION ADULT CASES		TOTAL CASES
Ada	469,966	101	54	155
Canyon	223,499	94	17	111
Kootenai	161,505	44	16	60
Bonneville	116,854	30	18	48
Bannock	87,138	19	14	33
Twin Falls	86,081	34	9	43
Bingham	46,236	9	6	15
Bonner	44,727	15	6	21
Nez Perce	40,408	20	4	24
Latah	40,134	3	5	8

FY19 CASES FOR CHILD SEXUAL ABUSE PROSECUTIONS IN THE TEN LEAST POPULATED COUNTIES ARE SET FORTH IN **TABLE 3**.

TABLE 3

FY19 Cases in Ten Least Populated Counties

COUNTY	POPULATION	ADULT CASES	JUVENILE CASES	TOTAL CASES
Clark	852	1	1	2
Camas	1,127	0	0	0
Butte	2,611	0	1	1
Lewis	3,861	0	0	0
Adams	4,250	4	5	9
Custer	4,280	0	0	0
Oneida	4,488	0	1	1
Lincoln	5,360	1	0	1
Bear Lake	6,050	2	4	6
Caribou	7,060	3	3	6

FY19 discharges of adult child sexual abuse offenders by county, statute and type of discharge are set forth in **Table 4.**

TABLE 4
FY19 DISCHARGES OF ADULT CHILD SEXUAL ABUSE OFFENDERS

	RELATED TO SI	EX CRIMES	8					
IDOC IDAHO COUNTY	DISCHARGE TYPE	18-1501	18-1506	18-1507A	18-1508	18-1508A	18-1509A	Total
ADA	DISCHARGE	25	9	4	15	4	1	58
	PAROLED	2	1	0	0	0	1	4
	PROBATION	2	0	0	0	0	0	2
ADAMS	DISCHARGE	0	0	0	0	0	0	0
	PAROLED	0	0	0	0	0	0	0
	PROBATION	0	0	0	0	0	0	0
BANNOCK	DISCHARGE	6	4	0	6	4	0	20
	PAROLED	0	0	0	0	0	0	0
	PROBATION	0	1	0	0	0	0	1
BEAR LAKE	DISCHARGE	0	0	0	0	0	0	0
	PAROLED	0	0	0	0	0	0	0
	PROBATION	0	0	0	0	0	0	0
BENEWAH	DISCHARGE	0	0	0	0	0	0	0
	PAROLED	0	0	0	0	0	0	0
	PROBATION	0	0	0	0	0	0	0
BINGHAM	DISCHARGE	0	1	0	0	0	0	1
	PAROLED	0	0	0	0	0	0	0
	PROBATION	0	0	0	0	0	0	0
BLAINE	DISCHARGE	0	1	0	0	0	0	1
	PAROLED	0	0	0	0	0	0	0
	PROBATION	0	0	0	0	0	0	0
BOISE	DISCHARGE	0	1	0	1	0	0	2
	PAROLED	0	0	0	0	0	0	0
	PROBATION	0	0	0	0	0	0	0
BONNER	DISCHARGE	4	0	0	0	0	0	4
	PAROLED	0	0	0	0	0	0	0
	PROBATION	0	0	0	0	0	0	0
BONNEVILLE	DISCHARGE	2	8	0	2	1	0	13
	PAROLED	0	1	0	0	0	0	1
	PROBATION	2	0	0	0	0	0	2
BOUNDARY	DISCHARGE	0	0	0	0	0	0	0
	PAROLED	0	0	0	0	0	0	0
	PROBATION	0	0	0	0	0	0	0
BUTTE	DISCHARGE	1	0	0	0	0	0	1
	PAROLED	0	0	0	0	0	0	0
	PROBATION	0	0	0	0	0	0	0
CAMAS	DISCHARGE	0	0	0	0	0	0	0
	PAROLED	0	0	0	0	0	0	0
	PROBATION	0	0	0	0	0	0	0
CANYON	DISCHARGE	12	5	3	9	0	1	30
	PAROLED	2	1	1	0	0	0	4
	PROBATION	2	0	0	1	0	1	4

IDOC IDAHO COUNTY	DISCHARGE TYPE	18-1501	18-1506	18-1507A	18-1508	18-1508A	18-1509A	Total
CARIBOU	DISCHARGE	1	0	0	1	0	0	2
	PAROLED	0	0	0	1	0	0	1
	PROBATION	0	0	0	0	0	0	0
CASSIA	DISCHARGE	1	0	0	0	0	0	1
	PAROLED	0	0	0	0	0	0	0
	PROBATION	1	0	0	0	0	0	1
CLARK	DISCHARGE	0	0	0	0	0	0	0
	PAROLED	0	0	0	0	0	0	0
	PROBATION	0	0	0	0	0	0	0
CLEARWATER	DISCHARGE	0	0	0	1	0	0	1
	PAROLED	0	0	0	0	0	0	0
	PROBATION	0	0	0	0	0	0	0
CUSTER	DISCHARGE	0	0	0	1	0	0	1
	PAROLED	0	0	0	0	0	0	0
	PROBATION	0	0	0	0	0	0	0
ELMORE	DISCHARGE	2	1	0	1	0	0	4
	PAROLED	0	0	0	0	0	0	0
	PROBATION	0	0	0	0	0	0	0
FRANKLIN	DISCHARGE	2	3	0	0	1	0	6
	PAROLED	0	0	0	0	0	0	0
	PROBATION	0	0	0	0	0	0	0
FREMONT	DISCHARGE	0	1	0	3	1	0	5
	PAROLED	0	0	0	0	0	0	0
	PROBATION	0	0	0	0	0	0	0
GEM	DISCHARGE	1	0	0	0	0	0	1
	PAROLED	0	0	0	1	0	0	1
	PROBATION	0	0	0	0	0	0	0
GOODING	DISCHARGE	1	0	0	1	0	0	2
	PAROLED	0	0	0	0	0	0	0
	PROBATION	0	0	0	0	0	0	0
IDAHO	DISCHARGE	1	0	0	1	0	0	2
_	PAROLED	0	0	0	0	0	0	0
	PROBATION	0	0	0	0	0	0	0
JEFFERSON	DISCHARGE	1	0	0	1	1	0	3
	PAROLED	0	0	0	0	0	0	0
	PROBATION	1	0	0	0	0	0	1
JEROME	DISCHARGE	1	1	0	2	0	0	4
	PAROLED	0	0	0	0	0	0	0
	PROBATION	1	0	0	0	0	0	1
KOOTENAI	DISCHARGE	9	2	0	2	0	0	13
	PAROLED	0	0	0	0	0	0	0
	PROBATION	3	0	0	1	0	0	4
LATAH	DISCHARGE	1	0	0	1	0	0	2
	PAROLED	0	0	0	0	0	0	0
	PROBATION	0	0	0	0	0	0	0
LEMHI	DISCHARGE	0	0	0	0	0	0	0
	PAROLED	0	0	0	1	0	0	1
	PROBATION	0	0	0	0	0	0	0
LEWIS	DISCHARGE	0	0	0	0	1	0	1
	PAROLED	0	0	0	0	0	0	0
	PROBATION	0	0	0	0	0	0	0

IDOC IDAHO COUNTY	DISCHARGE TYPE	18-1501	18-1506	18-1507A	18-1508	18-1508A	18-1509A	Total
LINCOLN	DISCHARGE	1	0	0	1	0	0	2
	PAROLED	0	0	0	0	0	0	0
	PROBATION	0	0	0	0	0	0	0
MADISON	DISCHARGE	0	1	0	2	0	0	3
	PAROLED	0	0	0	0	0	0	0
	PROBATION	0	0	0	0	0	0	0
MINIDOKA	DISCHARGE	4	0	0	0	1	0	5
	PAROLED	0	0	0	0	0	0	0
	PROBATION	0	0	0	0	0	0	0
NEZ PERCE	DISCHARGE	1	0	0	0	0	0	1
	PAROLED	0	0	0	0	0	0	0
	PROBATION	0	0	0	0	0	0	0
ONEIDA	DISCHARGE	2	0	0	0	0	0	2
	PAROLED	0	0	0	0	0	0	0
	PROBATION	0	0	0	0	0	0	0
OWYHEE	DISCHARGE	0	0	0	1	1	0	2
	PAROLED	0	0	0	0	0	0	0
	PROBATION	0	0	0	0	0	0	0
PAYETTE	DISCHARGE	0	3	0	1	1	0	5
	PAROLED	0	0	0	0	0	0	0
	PROBATION	0	1	0	0	0	0	1
POWER	DISCHARGE	2	0	0	0	0	0	2
	PAROLED	0	0	0	0	0	0	0
	PROBATION	0	0	0	0	0	0	0
SHOSHONE	DISCHARGE	1	0	1	0	0	0	2
	PAROLED	0	0	0	0	0	1	1
	PROBATION	0	0	0	0	0	0	0
TETON	DISCHARGE	0	0	0	0	0	0	0
	PAROLED	0	0	0	0	0	0	0
	PROBATION	0	0	0	0	0	0	0
TWIN FALLS	DISCHARGE	4	2	0	2	0	0	8
	PAROLED	0	0	0	0	0	0	0
	PROBATION	1	1	0	0	1	0	3
VALLEY	DISCHARGE	0	1	0	1	0	0	2
	PAROLED	0	0	0	0	0	0	0
	PROBATION	0	0	0	0	0	0	0
WASHINGTON	DISCHARGE	1	0	0	0	0	0	1
	PAROLED	0	0	0	0	0	0	0
	PROBATION	0	0	0	0	0	0	0